

Tools

Scissors

Paste, or woodwork glue

Stencil pen, or bodkin

Ruler

Notation Key

Scissors line
Mountain fold
Valley fold
Glue spot
A1, B1
Parts No.

The Pattern is divided into three blocks: A (head), B (arms, body, and thigh), and C (hands and legs). Follow the instructions for each block to assemble your mountain gorilla.

<Caution>

- Keep scissors and glue away from small children.
- * Be careful not to cut your fingers when using scissors.

- Mammalia Carnivora Pongidae family
- Length (incl. tail): approx. 150 to 170cm(approx. 4.9 to 5.5 feet)
- Weight: approx. 90 to180kg (approx. 198.4 to 398.6 lbs)
- Habitat: Uganda, Rwanda, Congo

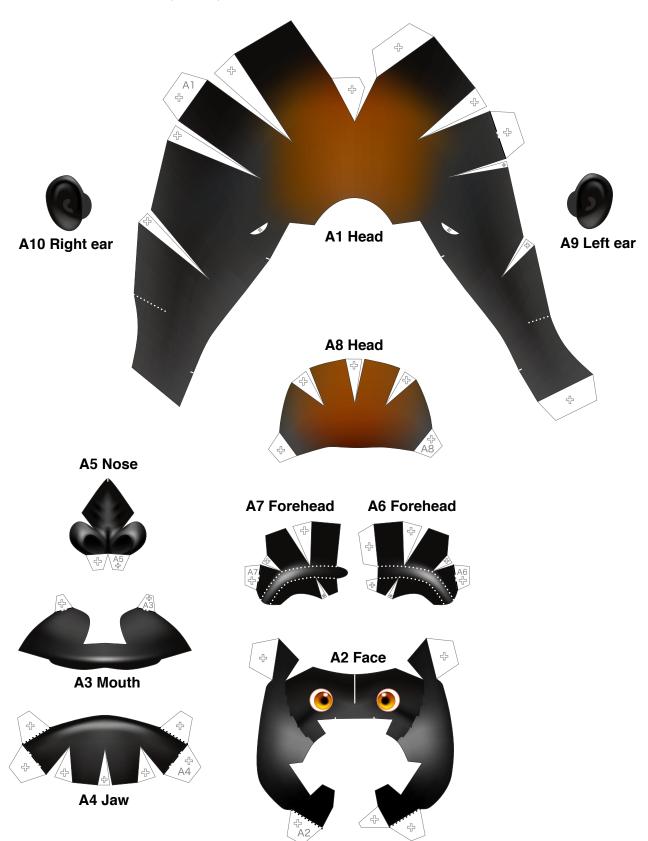
The mountain gorilla can be found in the central African countries of Rwanda, Congo, and Uganda. They make their habitat in tropical forests in the mountains, and live in troops consisting of one male and several females. The mountain gorilla has a robust body and protruding stomach, and moves on the ground by "knuckle-walking" as its arms are longer than its legs. When a male reaches maturity, its back becomes a grayish-white color, and its head takes on a conical shape. It also begins to use chest-beating as a way of expressing aggression. Mountain gorillas eat thistles and nettles that grow in the mountains. It is estimated that as little as 1,000 gorillas currently exist in the wild, making them at high risk of extinction.







Refer to Assembly Instructions: Page1 / Page2.

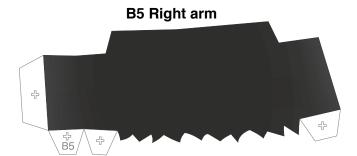


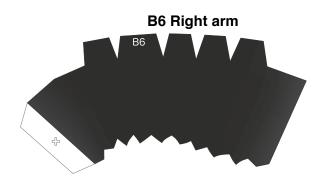


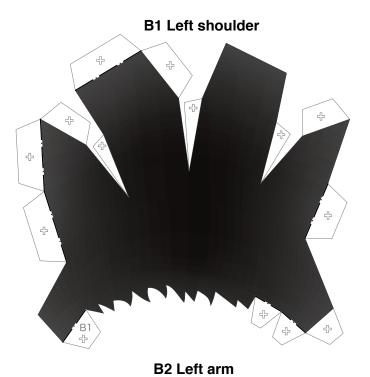


Refer to Assembly Instructions: Page2 / Page3.

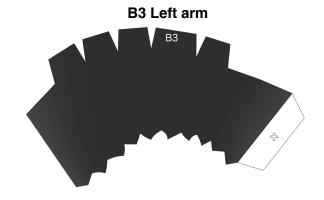








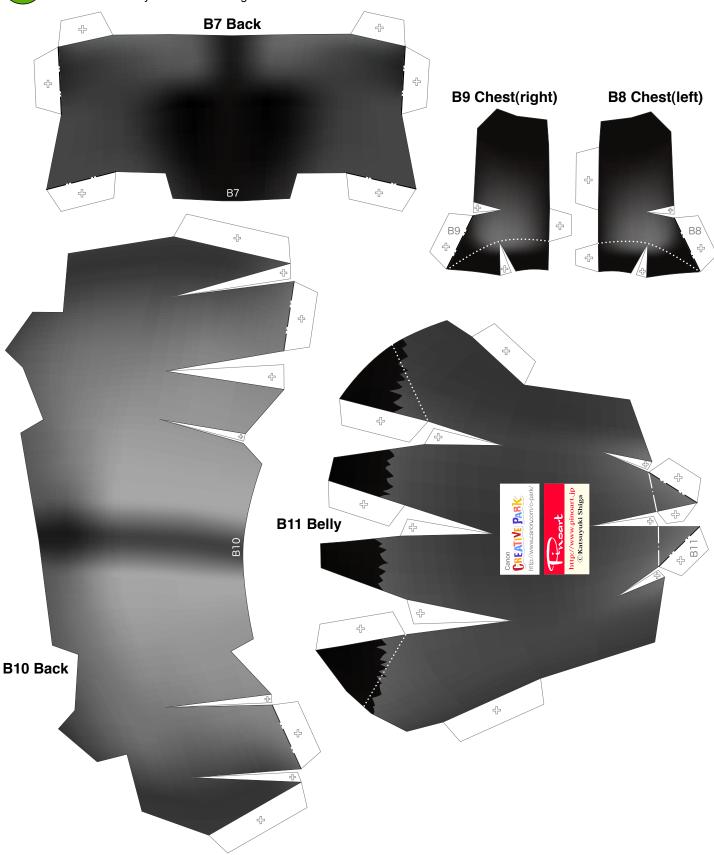








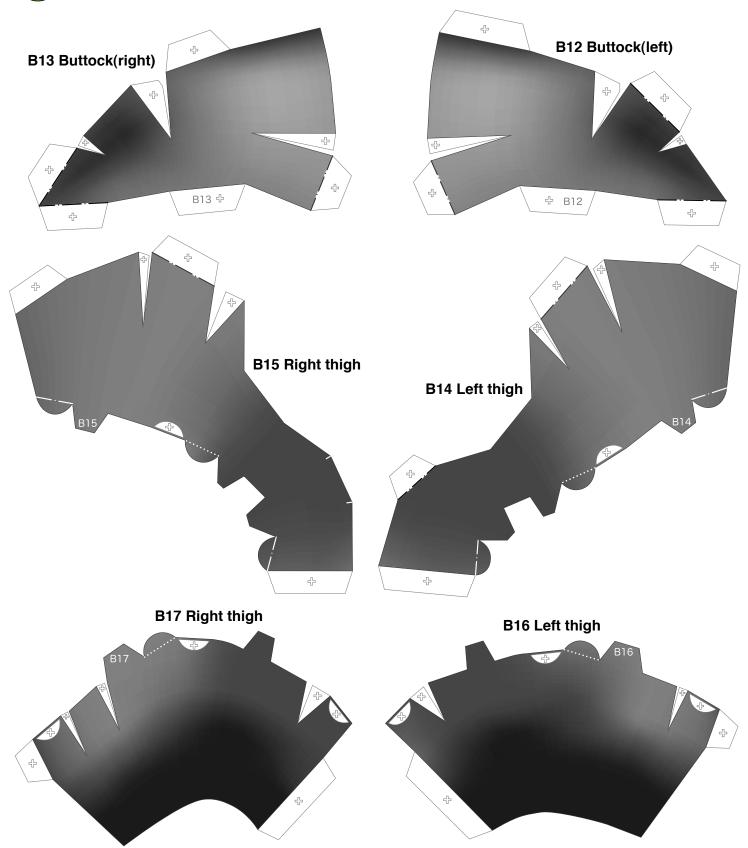
Refer to Assembly Instructions: Page3.



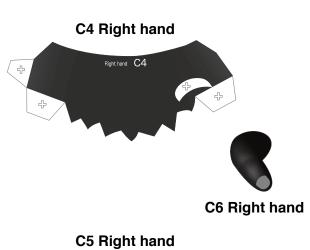


Body and thigh parts

Refer to Assembly Instructions: Page3 / Page4.







C1 Left hand

Left hand

C3 Left hand







