



© Canon Inc.

© Ikuo Anazawa



Common Kingfisher

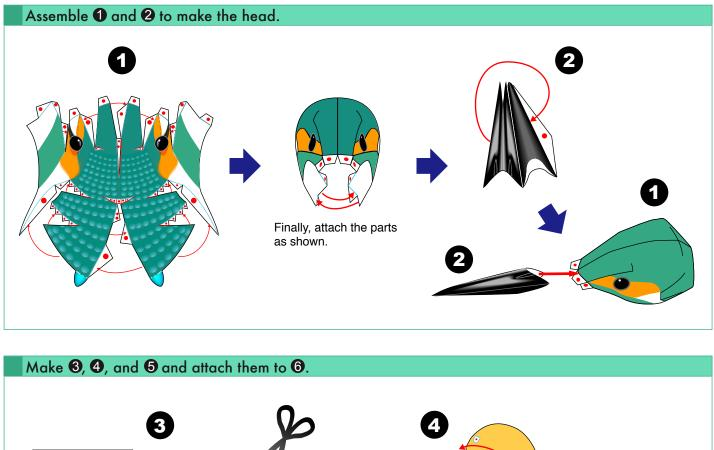
The common kingfisher is a small bird measuring around 17cm in length, that belongs to the Alcedinidae family of the Coraciiformes order. It inhabits coastal areas, rivers, ponds, lakes and marshes in Europe, India and southeast Asia, hunting for prey as it perches on a branch or rock at the water's edge. Once it spots something to eat, it dives into the water and catches its prey using its long bill. The prey is then beaten against the branch or rock, and swallowed head first. Common kingfishers also hunt from the air, and have a very distinctive, high-pitched call that they let out, as they swiftly fly along the water's surface. Their wings are beautifully glossy, and can appear blue or green, depending on the reflection of the light. Males are easy to distinguish from females, the male having a black bill and the female having a red lower bill.

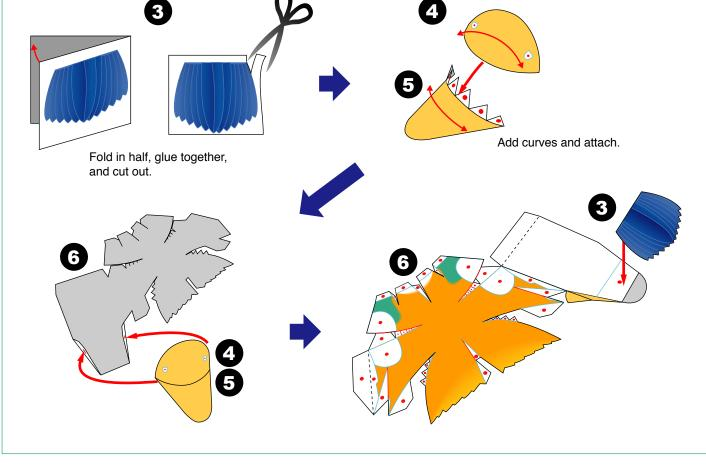
Assembly Instructions	Notation Key
 Carefully cut out the parts. Make mountain folds and valley folds along the dotted lines, as indicated by the directions. 	Scissors line
3) Attach the parts in order. (Read the assembly instruction for more information.)	Cut in line
4) Your Paper craft model is finished.	Glue up to this line
Tools	Mountain fold
Scissors, glue (We recommend craft glue.)	Valley fold
Caution	Cut out
Keep glue and scissors away from small children. Be careful not to cut your fingers when using scissors.	Glue spot



CREATIVE PARK Common Kingfisher : Assembly Instructions



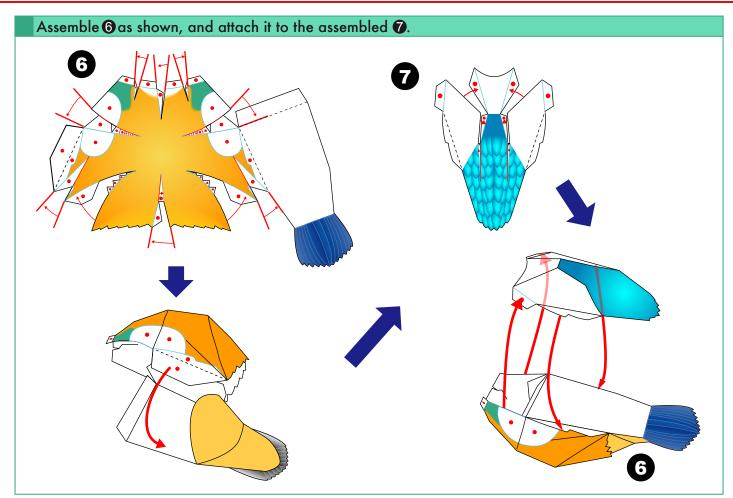


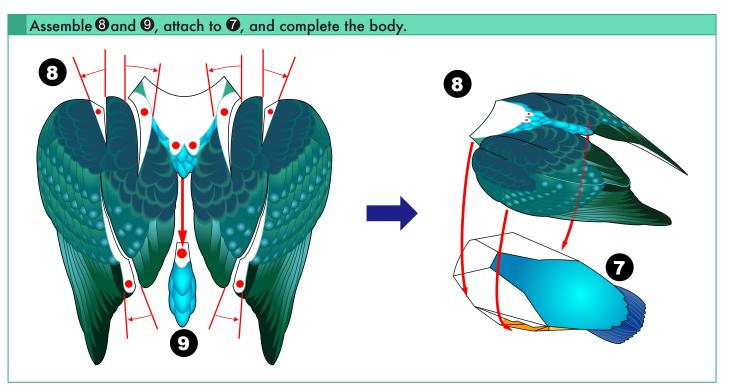




CREATIVE PARK Common Kingfisher : Assembly Instructions







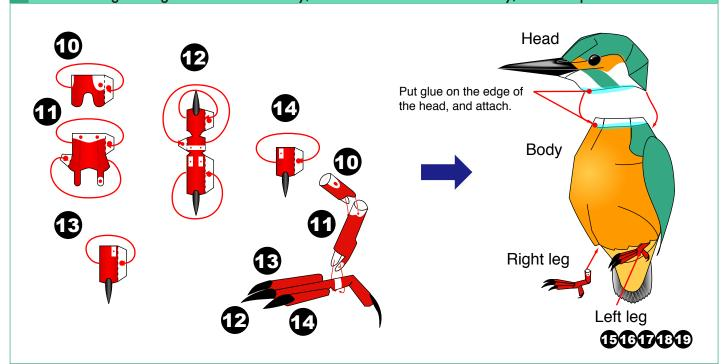
http://www.canon.com/c-park/





© Canon Inc. © Ikuo Anazawa

Make the legs and glue them to the body, attach the head and the body, and complete the bird.



Make @and @, arrange @ (the name plate) and the bird, and you're done! 20 Complete! CREATIVE PARK