



Tools	Notation Key
Scissors	Scissors line
Doots on woodwark also	····· Mountain fold
Paste, or woodwork glue	—·—· Valley fold
Stencil pen, or bodkin	- Glue spot
Ruler	A1, B1 Parts No.
	+A1,+B1 Numbers of parts to be attached

The Pattern is divided into two blocks:
A (card) and B (wreath).
Follow the instructions for each block to assemble your card.

<Caution>

- ※ Keep scissors and glue away from small children.
- * Be careful not to cut your fingers when using scissors.





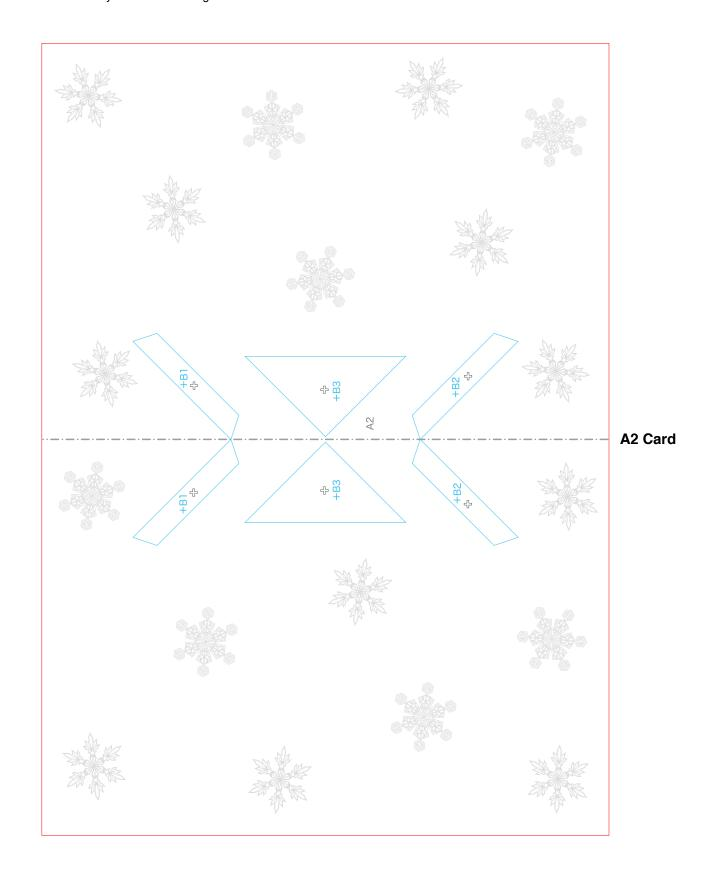


Refer to Assembly Instructions: Page1.




A1 Card

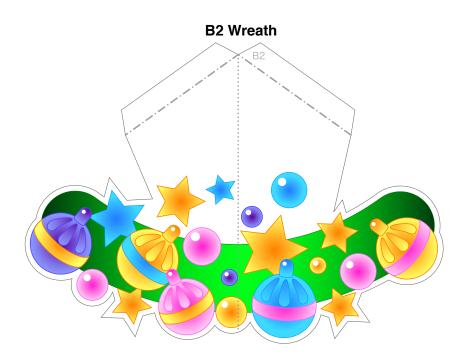




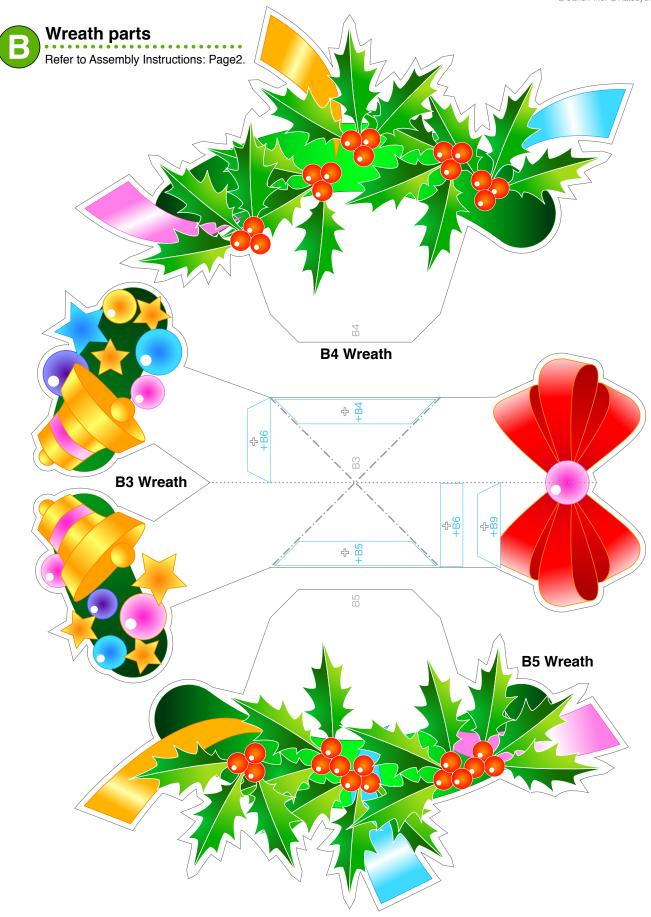


Refer to Assembly Instructions: Page2.



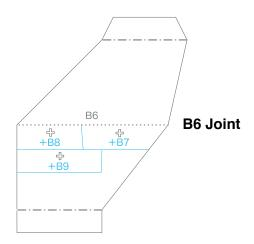


©Canon Inc. ©Katsuyuki Shiga(PinoArt)





Refer to Assembly Instructions: Page2.







B9 Joint

