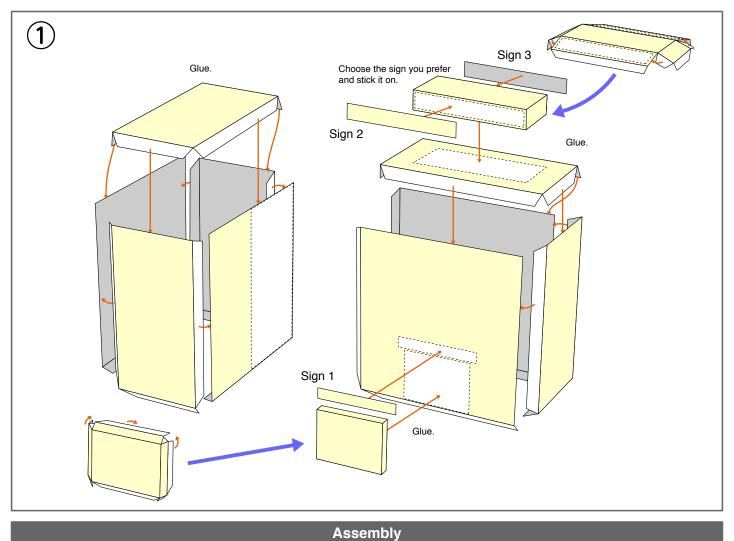
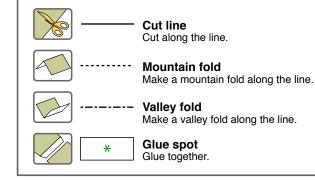
Canon CRAFTOWN : Hospital [Assembly instructions]



© Canon Inc. © Hiroshi Chiba / PAPERART-C







You will need

scissors, ruler, glue (we recommend woodwork glue)

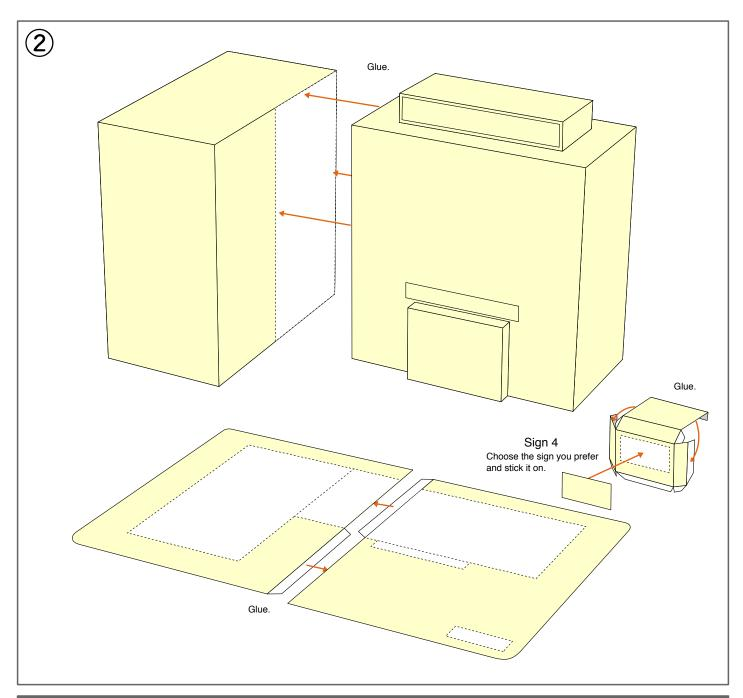
Assembly tip

Fold along the mountain fold and valley fold lines to make creases.

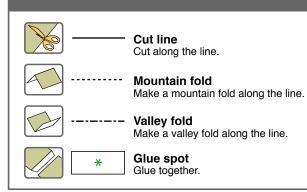
Caution

Be very careful when handling scissors. Keep glue away from small children. Canon CRAFTOWN : Hospital [Assembly instructions]

© Canon Inc. © Hiroshi Chiba / PAPERART-C







You will need

scissors, ruler, glue (we recommend woodwork glue)

Assembly tip

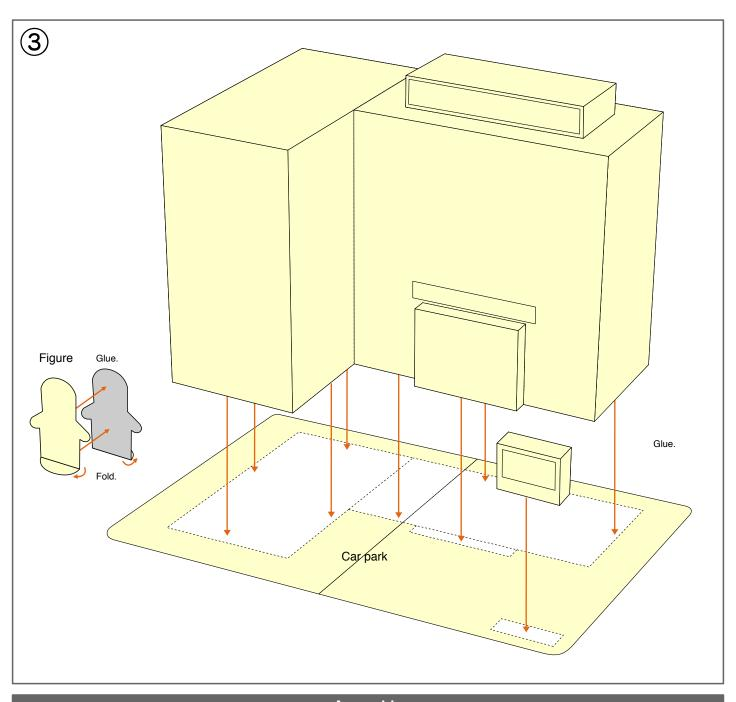
Fold along the mountain fold and valley fold lines to make creases.

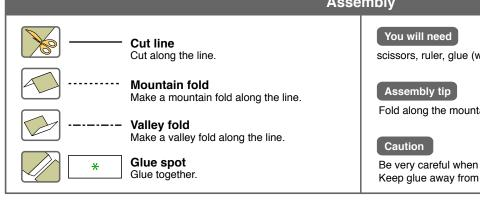
Caution

Be very careful when handling scissors. Keep glue away from small children.

CRAFTOWN : Hospital [Assembly instructions] Canon

© Canon Inc. © Hiroshi Chiba / PAPERART-C





Assembly

scissors, ruler, glue (we recommend woodwork glue)

Fold along the mountain fold and valley fold lines to make creases.

Be very careful when handling scissors. Keep glue away from small children.