
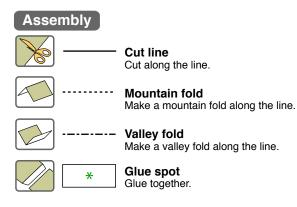
CREATIVE PARK CRAFTOWN [Assembly instructions]

© Canon Inc. © Hiroshi Chiba / PAPERART-C

Launch pad





You will need

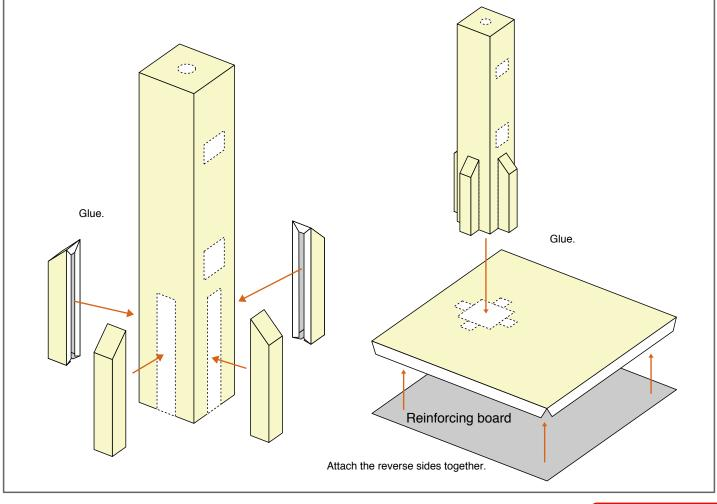
scissors, ruler, glue (we recommend woodwork glue)

Assembly tip

Fold along the mountain fold and valley fold lines to make creases.

Caution

Be very careful when handling scissors. Keep glue away from small children.



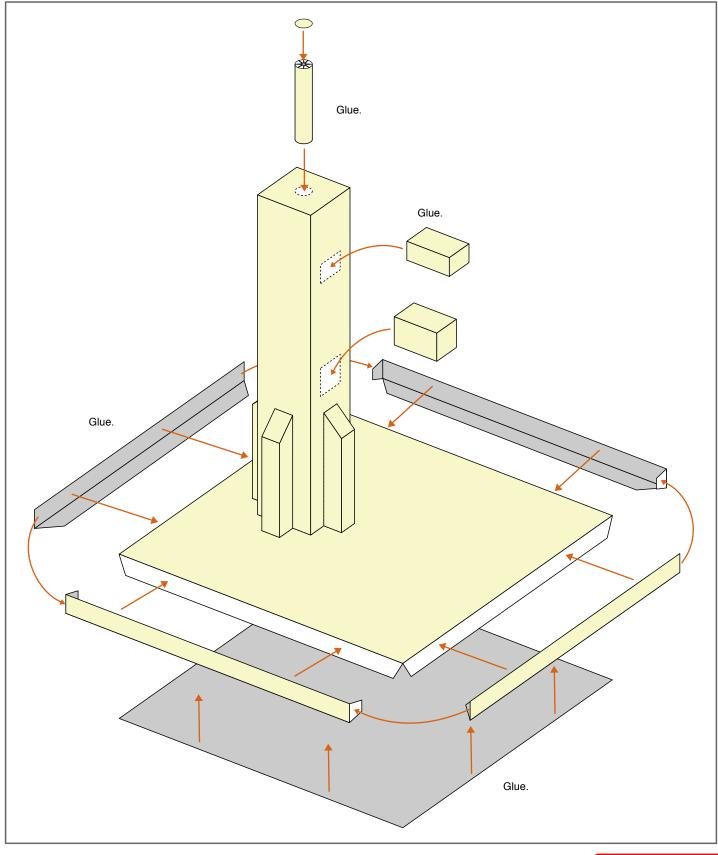
>> PAGE 01

http://www.canon.com/c-park/

CREATIVE PARK CRAFTOWN [Assembly instructions]

© Canon Inc. © Hiroshi Chiba / PAPERART-C

Launch pad



>> PAGE 02

http://www.canon.com/c-park/